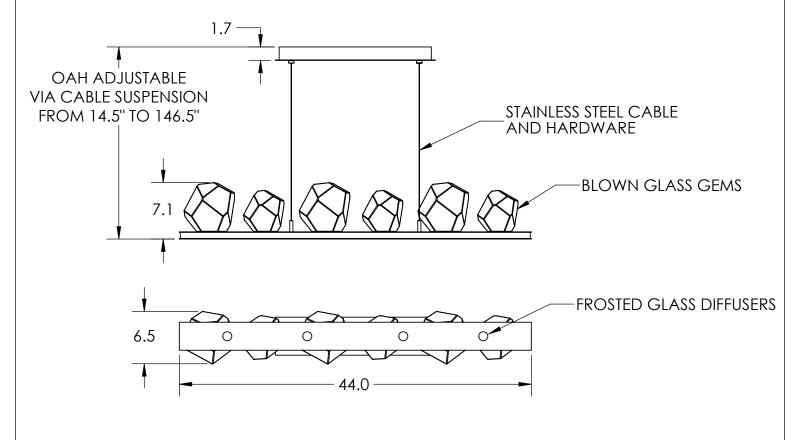
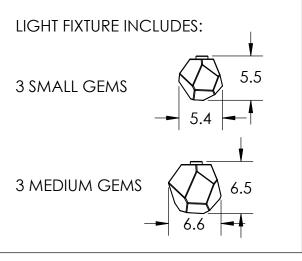
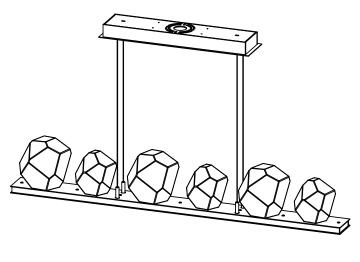
HAMMERTONSTUDIO**

SPECIFICATION DRAWING

Collection: GEM Product #: PLB0039-0B







Visit <u>hammertonstudio.com</u> for product options and specifications.

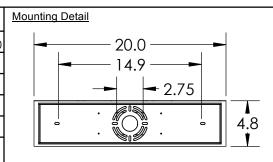
11/3/2016 (D)

Mounting Packet: X	Weight(lbs.): 35	Electrical Type: LED		C	CCT: 2700 K	
UL Location: DRY		Elec. Qty:10	Wattage: 36		Voltage: 120	
Finish: SEE WEB SITE FOR OPTIONS		Source Lumens: Up: 107)75	Down: 1370	
Top Diffuser: CLOSED GLASS		Forward/Reverse Phase Dimmable To 1%				
Bottom Diffuser: FROS	STED GLASS	CRI: 93+	Power Factor: >0.9			

All fixtures created by Hammerton are handcrafted by artisans. Dimensions may vary up to 7/8".

© Copyright 2016. All rights in design, detail or invention of this drawing are reserved as the property of Hammerton. Any imitation or adaptation without written consent is strictly prohibited.

Hammerton Inc. 217 Wright Brothers Dr. Salt Lake City, UT 84116 (801)973-8095



MOUNTS TO J-BOX AND CEILING